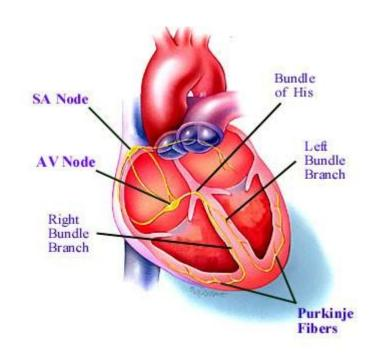
# A Cellular Automata Model for Dynamics and Control of Cardiac Arrhythmias

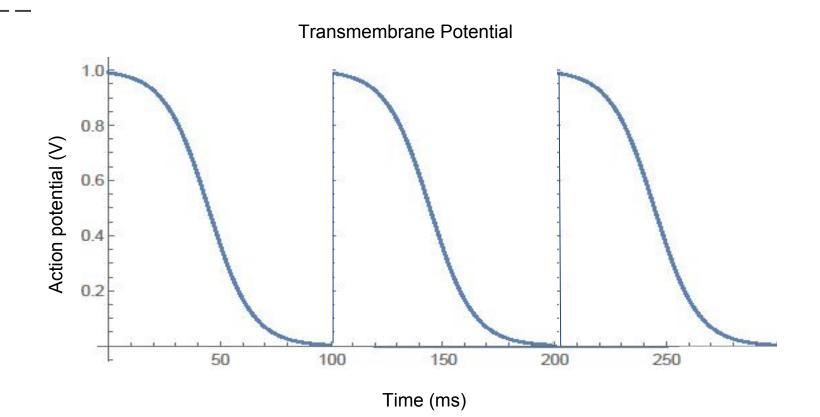
Danny Gallenberger

#### **Electrophysiology of the Heart**

- Four chambers
- Heartbeat driven by electrical signal
- As signal passes through each chamber, the heart contracts



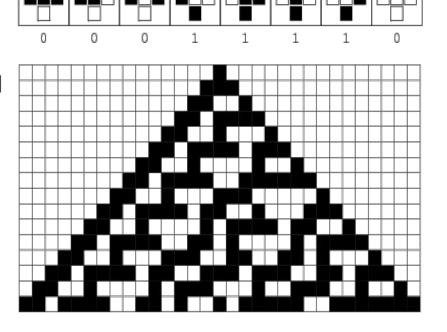
## Electrophysiology of the Heart



#### Cellular Automata

- A two-dimensional grid of cells
- Each cell changes state based on specific rules, usually determined by the states of neighboring cells.

#### rule 30



#### Research Task

Develop a cellular automata model to study the propagation of electrical waves in the heart, and use the model to explore cardiac arrhythmias and possible control algorithms to eliminate arrhythmias.

Through this model, we can simulate what an electrical wave looks like as it is propagated through the heart.

#### Research Steps

- 1. Explicitly write out the Mathematica simulation provided in an easy-to-understand fashion. Separate out variables and equations.
- 2. Use MATLAB to recreate the Mathematica simulation.
- 3. Translate MATLAB code into C.
- 4. GPU implementation.
- 5. Implement various control mechanisms to remedy arrhythmias.

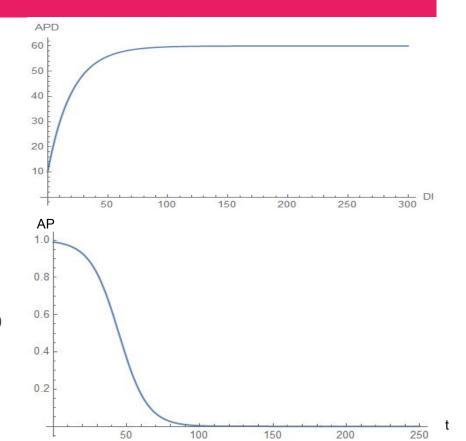
#### **Diagrams**

#### Restitution curve

- $\circ f(D_n) = A_{max} A_0 e^{-Dn/\tau}$
- $\circ$  f(D<sub>n</sub>) = 60 50e<sup>-Dn/20</sup>
- o Unstable for f'(D<sub>n</sub>) > |1|

#### Initial wave form

- $\circ$  f(A,t) =  $e^{-t/T(A)}$  / (c+ $e^{-t/T(A)}$ )
- $\circ$  T(A) = A / (ln(0.9) ln(0.1\*c))
- o  $f(t) = e^{-t/9.7025} / (0.01 + e^{-t/9.7025})$
- $\circ$  T(66) ≈ 9.7025



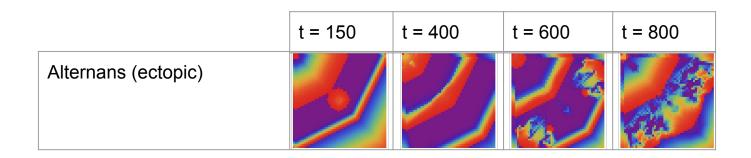
## Diagrams

t = 100 t = 200 t = 300t = 400**Normal Conduction Normal Conduction** with Scar Spiral Wave with Scar **Alternans** 

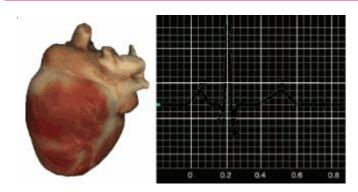
## Diagrams

t = 150 t = 175 t = 195 t = 400

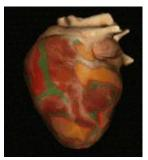
Normal (ectopic)



### Cardiac Arrhythmias



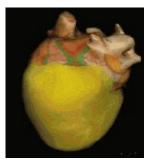
Normal rhythm



Ventricular fibrillation



AV heart block



Atrial fibrillation

#### Sources

- Flavio H Fenton et al. (2008) Cardiac arrhythmia. Scholarpedia, 3(7):1665.
- Garcia, G. & Sheth, N. (n.d.). *Understanding Cardiac Arrhythmias through Cellular Automata*. University of Tennessee, Knoxville.
- Wolfram Research, Inc., Mathematica, Version 11.3, Champaign, IL (2018).